

# INSTRUMENTATION TUBE





A <u>pon</u> company


# Stainless Steel

Prochem leads the field in the supply of high quality instrument tube for offshore and onshore applications as well as general service. These grades are stocked throughout Australia, Singapore and Thailand.

# Seamless Stainless Steel Tube

Prochem's stock of 3.2 (1/8") to 50.8 mm (2") OD is available in a variety of wall thickness ranging from 0.71 (22 SWG) up to 3.25 mm (10 SWG). All tube from 4.76 mm (3/16") OD is available in 6 m lengths continuously marked along the length of the tube with size, wall thickness, standard, grade, heat number and manufactures name.

From general purpose through to the rigors of a heat exchanger application, Prochem has your tube requirements covered.



# **Seamless Duplex Tube**

At elevated temperatures in a high chloride environment industry turns to Seamless Duplex tubes, to provide extra corrosion resistance. Prochem stock tubes are supplied in Duplex – to ASTM A789 UNS S31803. Available ex-stock in sizes 6.35 (1/4") to 12.70 mm (1/2") OD with other sizes available on request. Super Duplex Tubes to ASTM A789 UNS S32750 and UNS S32760 are available on request.

# Seamless Monel<sup>®</sup> Tube

Available ex-stock in sizes 6.35 (1/4") to 12.70 mm (1/2"), OD with other sizes available on request. Tube to ASTM B163/B165 UNS N04400.

# Seamless 904L Tubing

Available ex-stock in sized 6.35 (1/4") to 12.70 mm (1/2") OD with other sizes available on request. Tube to ASTM A269 UNS N80904

# Seamless 6Mo (UNS S31254) Tubing

Available ex-stock in sized 6.35 (1/4") to 19.10 mm (3/4") OD with other sizes available on request. Tube to ASTM A269 UNS S31254.

# **PVC Sheathed Copper Tube**

Available in sizes 6.35 (1/4") to 12.70 mm (1/2") OD in 300m drum coils. Copper Tube to ASTM B75-C12200.

316 or other exotic materials available with outer sheathing on request.

# **Coiled Tube**

For applications where installation of compression fittings is difficult, or for where long continuous runs are required, Prochem have coiled tubing available to ASTM A269 TP316 stainless steel from 3.18 (1/8") to 25.4 mm (1") OD either from stock or through our world wide network.

Other special corrosion resistant alloys such as Hastelloy<sup>®</sup>, Inconel<sup>®</sup>, 317L and Titanium are available on request.

Monel, Hastelloy and Inconel are registered trademarks.



# For use with Twin Ferrule Compression Fittings and Valves

Correct and successful compression fitting performance demands that the "Ferrule hardness" be significantly harder than the "tubing hardness" on which it is used to ensure that the ferrules are able to swage onto the tube.

Tubing with hardness at the higher end of the ASTM standard specified range may compromise make-up integrity and it is therefore important to limit the hardness of tube for use with twin ferrule compression fittings.

Prochem limits the hardness of all 316/316L seamless stainless steel tube up to and including 25.4 mm (1") OD to a maximum hardness level of Rockwell B (HRB) 80, offering a fully annealed tube to ensure make-up integrity.

The tube surface is a critical part of the sealing mechanism when using a compression fitting, hence a visual inspection of the tubing to ensure it is free from scratches and other damage is required. Severe scratches or damage to the tubing could affect the safe installation of the compression fitting and thus any tubing in poor condition should be disposed of. Finished tubes shall be scratch free, straight and smooth ends free of burrs.

# **Heat Exchanger**

Tubes used for boiler, superheater and heat exchanger applications are controlled under the specification ASTM A213 which includes tighter dimensional tolerances (OD and Wall thickness), with the requirement for Tensile Testing and a Flattening Test though these are not a requirement of ASTM A269.

Prochem stock from 4.76 mm OD x 0.91 mm WT (3/16" OD x 20 SWG) to 25.4 mm OD x 2.1 mm WT (1" OD x 14 SWG) dual codified to ASTM A269/213, and minimum Molybdenum content of 2.5%.

### 316 with 2.5% Minimum Molybdenum Content

The demanding chloride environment found in coastal Australian industry, both onshore and offshore, puts much strain on the corrosion resistance of standard 316 stainless steels. In co-operation with leading petrochemical, refining and offshore Oil and Gas companies, Prochem developed the 2.5% minimum Molybdenum specification to enhance the corrosion resistance of seamless tubes used throughout Australian industries.

History has now identified the same problem in other parts of the world and subsequently tubing with a minimum 2.5% Molybdenum content is being specified in industries throughout Asia and the Middle East.

Prochem stock a range of tube sizes from 4.76 mm (3/16") to 25.4 mm (1") OD and wall thicknesses from 0.91 (20 SWG) to 2.1 mm (14 SWG). The range of wall thickness available varies with the OD of the tube. These tubes are dual codified to ASTM A269/A213, with minimum Molybdenum content of 2.5%.

# Pickled & Passivated vs. Bright Annealed Tubing

Prochem stock Annealed and Pickled (AP) Seamless Tube which has a "matt" finish and a range of Bright Annealed (BA) Seamless Tube which has a "shiny" finish.

AP tube is used throughout industry where appearance is not important and is considered the standard for Refinery and Offshore Oil and Gas projects.

BA tube is used throughout industries where aesthetic appearance is important, such as by the OEM's who manufacture panels and analyser houses.

BA should not be confused with polished tube whose surface is also "shiny" but may have been hardened during polishing to unacceptable levels for use with compression fittings.

There is a further risk when using "shiny" tube in that welded tube, whose distinction to Seamless BA tube is undetectable to the naked eye, may be substituted for Seamless tube. Welded tube has lower maximum allowable working pressures compared to that of seamless tube.

Caution should therefore be taken when using "shiny" tube.



# THEORETICAL WORKING PRESSURE FOR SEAMLESS TUBE

# Duplex UNS S31803 (Seamless) -51 to 38°C

		Wall Thickness						
Size		inch	0.035	0.049	0.065	0.083		
mm	inch	mm	0.89	1.24	1.65	2.11		
6.35	1/4"	psi	7,721	10,273	14,753			
		kPa	53,195	70,782	101,647			
9.53	3/8"	psi	5,011	7,208	8,925			
		kPa	34,527	49,666	61,492			
12.7	1/2"	psi	3,939	5,633	7,660	10,066		
		kPa	27,141	38,812	52,780	69,358		
19.05	3/4"	psi		3,676	4,956	6,447		
		kPa		25,331	34,148	44,418		
25.4	1"	psi		2,729	3,663	4,742		
		kPa		18,800	25,239	32,670		

# Super Duplex UNS S32750 / S32760 (Seamless) UNS S32750 -28 to 38°C, UNS S32760 -51 to 38°C

			Wall Thickness					
Si	ze	inch	0.035	0.049	0.065	0.083		
mm	inch	mm	0.89	1.24	1.65	2.11		
6.35	1/4"	psi	9,342	12,430	17,851			
		kPa	64,366	85,646	122,993			
9.53	3/8"	psi	6,064	8,722	10,799			
		kPa	41,778	60,096	74,405			
12.7	1/2"	psi	4,766	6,816	9,269	12,180		
		kPa	32,840	46,963	63,864	83,923		
19.05	3/4"	psi		4,448	5,997	7,801		
		kPa		30,650	41,320	53,745		
25.4	1"	psi		3,302	4,432	5,737		
		kPa		22,748	30,539	39,531		

# **TUBE WORKING PRESSURE NOTES:**

Tube working pressures have been calculated in accordance with ASME B31.3

Where Thickness < Diameter/6, the formula 304.1.2 3a has been used. Where Thickness  $\geq$  Diameter/6, the formula K304.1.2 35c has been used.

For Duplex UNS S31803 S = 30,000 psi

S = 30,0Y = 0.4

W = 1 E = 1

c0 has been neglected

For Super Duplex UNS S32750/S32760

$$\begin{split} S &= 36,300 \text{ psi} \\ Y &= 0.4 \\ W &= 1 \\ E &= 1 \\ \text{c0 has been neglected} \end{split}$$

Tube Outside Diameter and Wall Thickness Tolerances have been considered from ASTM A789 when calculating the working pressures.

The Allowable Working Pressures calculated are a guide only. As there are variables that will alter the Allowable Working Pressure of the tube, it is the ultimate responsibility of the customer to verify that the tube is suitable for the application.

This table does not advise suitability for use with compression fittings. The purchaser must refer to the compression fitting manufacturers tubing data charts for size and wall thickness suitability.

# Monel® UNS N04400 (Seamless Annealed) -198 to 38°C Average Wall

				Wall Thickness	i		
Si	ze	inch	0.035	0.049	0.065	0.083	
mm	inch	mm	0.89	1.24	1.65	2.11	
6.35	1/4"	psi	4,969	6,636	9,564		
		kPa	34,237	45,724	65,898		
9.53	3/8"	psi	3,320	4,785	5,958		
		kPa	22,878	32,966	41,053		
12.7	1/2"	psi	2,455	3,511	4,775	6,275	
		kPa	16,918	24,193	32,900	43,233	
19.05	3/4"	psi		2,292	3,089	4,018	
		kPa		15,789	21,286	27,687	
25.4	1"	psi		1,701	2,283	2,956	
		kPa		11,719	15,732	20,364	

Monel is a registered trademark.

# 904L UNS N08904 (Seamless) -28 to 38°C

		Wall Thickness							
Size		inch	0.035	0.049	0.065	0.083			
mm	inch	mm	0.89	1.24	1.65	2.11			
6.35	1/4"	psi	5,319	7,077	10,163				
		kPa	36,646	48,762	70,025				
9.53	3/8"	psi	3,452	4,966	6,148				
		kPa	23,786	34,215	42,362				
12.7	1/2"	psi	2,714	3,881	5,277	6,935			
		kPa	18,697	26,738	36,360	47,781			
19.05	3/4"	psi		2,533	3,414	4,441			
		kPa		17,450	23,525	30,599			
25.4	1"	psi		1,880	2,524	3,267			
		kPa		12,951	17,387	22,506			

# 6Mo UNS S31254 (Seamless) -28 to 38°C

		Wall Thickness						
Size		inch	0.035	0.049	0.065	0.083		
mm	inch	mm	0.89	1.24	1.65	2.11		
6.35	1/4"	psi	6,974	9,280	13,327			
		kPa	48,053	63,940	91,821			
9.53	3/8"	psi	4,527	6,512	8,062			
		kPa	31,190	44,865	55,547			
12.7	1/2"	psi	3,558	5,089	6,920	9,093		
		kPa	24,517	35,060	47,678	62,653		
19.05	3/4"	psi		3,321	4,477	5,824		
		kPa		22,882	30,847	40,124		
25.4	1"	psi		2,465	3,309	4,283		
		kPa		16,983	22,799	29,512		

# **TUBE WORKING PRESSURE NOTES:**

Tube working pressures have been calculated in accordance with ASME B31.3

Where Thickness < Diameter/6, the formula 304.1.2 3a has been used. Where Thickness > Diameter/6, the formula K304.1.2 35c has been used.

For Monel <sup>®</sup> 400 UNS N04400	For 904L UNS N08904	For 6Mo UNS S31254
S = 18,700 psi	S = 20,667 psi	S = 27,100 psi
Y = 0.4	Y = 0.4	Y = 0.4
W = 1	W = 1	VV = 1
E = 1	E = 1	E = 1
c0 has been neglected.	c0 has been neglected	c0 has been neglected.

For Monel<sup>®</sup> 400 UNS N04400 Tube Outside Diameter and Wall Thickness Tolerances have been considered from ASTM B163/B165 when calculating the working pressures. Tolerances on tubes less than 1/2" OD (12.7 mm) have been assumed to be the same as 1/2" OD (12.7 mm)

For 904L UNS N08904 and 6Mo UNS S31254 Tube Outside Diameter and Wall Thickness Tolerances have been considered from ASTM A269 when calculating the working pressures.

# The Allowable Working Pressures calculated are a guide only. As there are variables that will alter the Allowable Working Pressure of the tube, it is the ultimate responsibility of the customer to verify that the tube is suitable for the application.

This table does not advise suitability for use with compression fittings. The purchaser must refer to the compression fitting manufacturers tubing data charts for size and wall thickness suitability.

# **THEORETICAL WORKING PRESSURE FOR SEAMLESS TUBE TP316/316L**

# 316 (Seamless) -253 to 38°C

		Wall Thickness							
Si	ize	inch	0.028	0.036	0.048	0.064	0.083	0.109	0.128
mm	inch	mm	0.71	0.91	1.22	1.63	2.11	2.77	3.25
3.18	1/8"	psi	8,579	12,083	19,185				
		kPa	59,110	83,254	132,188				
4.76	3/16"	psi	5,883	7,153	10,389				
		kPa	40,534	49,282	71,581				
6.35	1/4"	psi	4,311	5,682	7,199	10,464	15,363		
		kPa	29,700	39,150	49,603	72,097	105,848		
7.94	5/16"	psi	3,401	4,460	6,129	7,836	11,060		
		kPa	23,436	30,730	42,229	53,990	76,205		
9.53	3/8"	psi		3,671	5,017	6,274	8,679		
		kPa		25,290	34,566	43,230	59,797		
12.7	1/2"	psi		2,711	3,681	5,031	6,726	8,539	
		kPa		18,678	25,362	34,667	46,343	58,834	
15.88	5/8"	psi		2,149	2,907	3,953	5,249	6,474	
		kPa		14,806	20,029	27,233	36,166	44,604	
19.05	3/4"	psi		1,780	2,402	3,255	4,304	5,809	5,887
		kPa		12,264	16,549	22,424	29,654	40,023	40,562
25.4	1"	psi			1,781	2,403	3,161	4,235	4,741
		kPa			12,269	16,555	21,780	29,181	32,665
31.75	1-1/4"	psi				1,906	2,500	3,335	3,726
		kPa				13,131	17,224	22,980	25,673
38.1	1-1/2"	psi				1,574	2,060	2,741	3,058
		kPa				10,844	14,196	18,886	21,072
50.8	2"	psi				1,173	1,532	2,032	2,263
		kPa				8,083	10,556	13,997	15,593

# **TUBE WORKING PRESSURE NOTES:**

Tube working pressures have been calculated in accordance with ASME B31.3

Where Thickness < Diameter/6, the formula 304.1.2 3a has been used. Where Thickness  $\geq$  Diameter/6, the formula K304.1.2 35c has been used.

For TP316

S = 20,000 psi Y = 0.4 W = 1 E = 1c0 has been neglected

Tube Outside Diameter and Wall Thickness Tolerances have been considered when calculating the working pressures.


Numbers in standard text have been calculated based on ASTM A269/213 tolerances

### Numbers in bold italic text have been calculated based on ASTM A269 tolerances


The Allowable Working Pressures calculated are a guide only. As there are variables that will alter the Allowable Working Pressure of the tube, it is the ultimate responsibility of the customer to verify that the tube is suitable for the application.

This table does not advise suitability for use with compression fittings. The purchaser must refer to the compression fitting manufacturers tubing data charts for size and wall thickness suitability.











### a <u>pon</u> company

# FOR FURTHER DETAILS PLEASE CONTACT YOUR LOCAL PROCHEM OFFICE

### ADELAIDE

3A CB Fisher Drive, CAVAN South Australia Australia 5094 **Telephone 61-8-8241 7633** Facsimile 61-8-8241 7644 Email sales@prochem.com.au

# BRISBANE

1-5 Kingsbury Street Brendale, Queensland Australia 4500 **Telephone 61-7-3265 2711** Facsimile 61-7-3265 7430 Email sales@prochem.com.au

# HOBART

96-98 Central Avenue Derwent Park, Tasmania Australia 7009 **Telephone 61-3-6272 8828** Facsimile 61-3-6272 8688 Email sales@prochem.com.au

### **MELBOURNE**

5-15 Ventura Place Dandenong South, Victoria Australia 3175 **Telephone 61-3-9799 2244** Facsimile 61-3-9799 2255 Email sales@prochem.com.au

### PERTH

6 Forge Street Welshpool, Western Australia Australia 6106 **Telephone 61-8-9458 7777** Facsimile 61-8-9351 8170 Email sales@prochem.com.au

### SYDNEY

30 Enterprise Circuit Prestons, New South Wales Australia 2170 **Telephone 61-2-9727 0044** Facsimile 61-2-9728 6766 Email sales@prochem.com.au

### **NEW ZEALAND**

560 Arthur Porter Drive Te Rapa Gateway Hamilton, Waikato, 3200 **Telephone 64-7-444 5458** Email nzlsales@prochemgroup.co.nz

# www.prochem.com.au | 1300 287 777 | sales@prochem.com.au